

IS 15885(Part 2/Sec13)

8

R-41027766

48A.48B.60A. 60DA only)



DALD \M/ 🛯 SELV IP65 IP67 🕞 🔍 $\left|\Theta\right|$ (for DA Type only)

(CCC optional)

Features

Constant Voltage + Constant Current mode output

(except for DA Type)

- · Circular metal housing with class I design
- · Built-in active PFC function
- · IP67 / IP65 rating for indoor or outdoor installations
- · Function options: output adjustable via potentiometer; 3 in 1 dimming; DALI
- Typical lifetime>50000 hours
- 5 years warranty

Applications

- · LED bay lighting
- · LED stage lighting
- LED spot lighting
- Type "HL" for use in Class I, Division 2 hazardous (Classified) location.

₹£05 °**%** us 🚛 [{{\CBCE

Description

HBG-160 series is a 160W AC/DC LED driver featuring the circular shape design. It operates from 90~305VAC and offers the dual modes constant voltage and constant current output models with different rated voltage between 24Vand 60V. Thanks to the high efficiency up to 93.5%, with the fanless design, the entire series is able to operate for -40 $^\circ$ C ~ +85 $^\circ$ C case temperature under free air convection. The design of metal housing and IP67/IP65 ingress protection level allows this series to fit both indoor and outdoor applications. HBG-160 is equipped with various function options, such as dimming methodologies, so as to provide the optimal design flexibility for LED lighting system.

Model Encoding

<u>HBG</u> - 1	160 - 36	A	
			 Function mode option
			 Rated output voltage(24/36/48/60V)
			 Rated wattage
			 Series name

Туре	IP Level	Function	Note
Blank	IP67	lo fixed.	In Stock
A	IP65	lo adjustable through built-in potentiometer.	In Stock
В	IP67	3 in 1 dimming function (1~10Vdc, 10V PWM signal and resistance)	In Stock
AB	IP65	Io adjustable through built-in potentiometer with 3 in 1 dimming function	In Stock
DA	IP67	DALI control technology.	In Stock

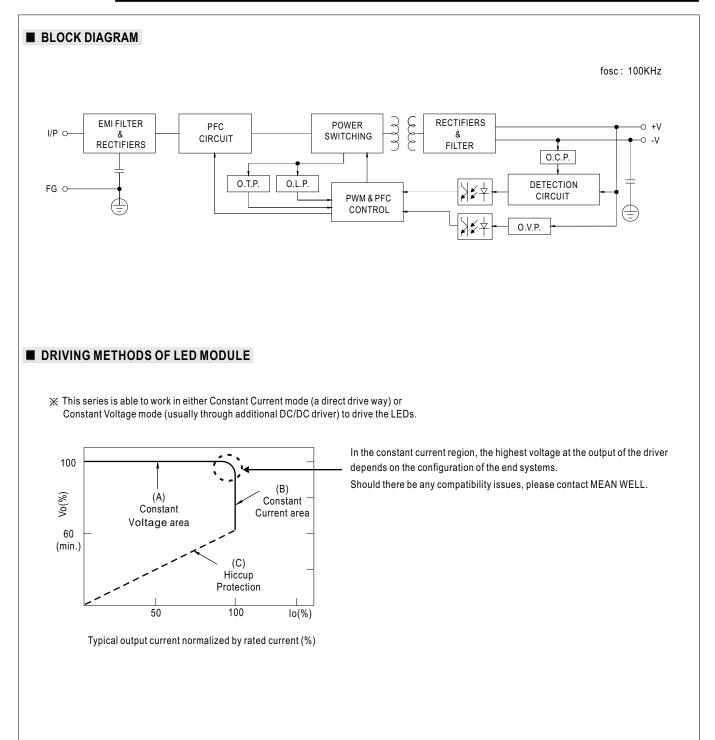


HBG-160 series

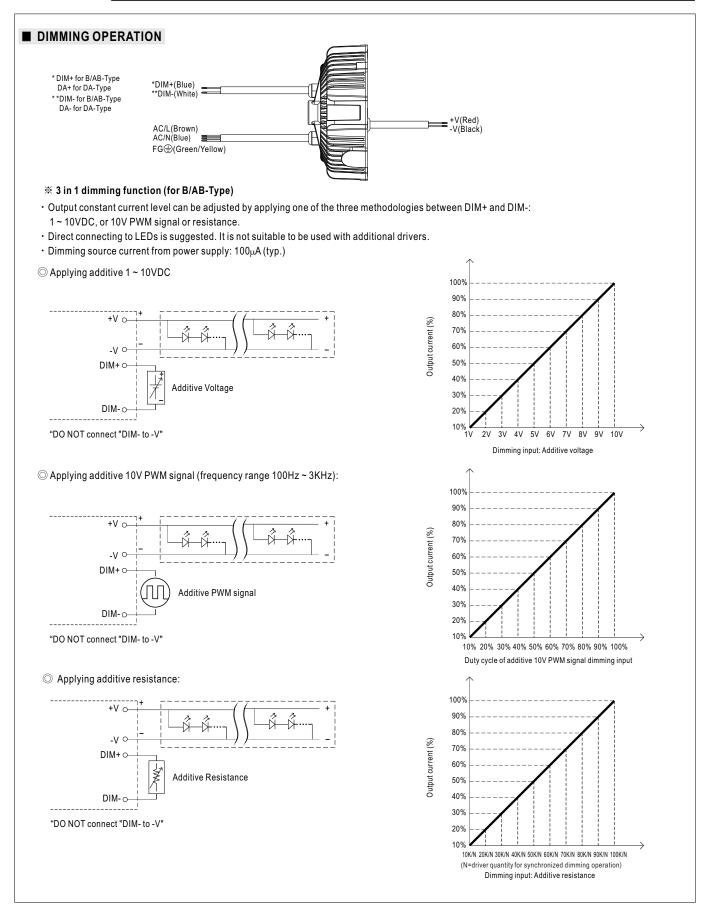
SPECIFICATION

MODEL		HBG-160-24	HBG-160-36	HBG-160-48	HBG-160-60			
	DC VOLTAGE	24V	36V	48V	60V			
-	CONSTANT CURRENT REGION Note.2	14.4 ~ 24V	21.6 ~ 36V	28.8~48V	36~60V			
	RATED CURRENT	6.5A	4.4A	3.3A	2.6A			
	RATED POWER	156W	158.4W	158.4W	156W			
	RIPPLE & NOISE (max.) Note.3		300mVp-p	300mVp-p	300mVp-p			
		Adjustable for A/AB-Type (via						
OUTPUT	CURRENT ADJ. RANGE	3.9 ~ 6.5A	2.6~4.4A	1.98 ~ 3.3A	1.6 ~ 2.6A			
	VOLTAGE TOLERANCE Note.4	±2.0%						
-		±0.5%						
	LOAD REGULATION	±1.0%						
	SETUP, RISE TIME Note.6							
	HOLD UP TIME (Typ.)	12ms /115VAC, 230VAC						
		90 ~ 305VAC 127 ~ 431VDC						
	VOLTAGE RANGE Note.5	(Please refer to "STATIC CHARACTERISTIC" section)						
	FREQUENCY RANGE	47 ~ 63Hz						
ŀ								
	POWER FACTOR	PF>0.98/115VAC, PF>0.95/230VAC, PF>0.92/277VAC@full load (Please refer to "POWER FACTOR (PF) CHARACTERISTIC" section)						
INPUT	TOTAL HARMONIC DISTORTION	THD< 20%(@load≧60%/115VC,230VAC; @load≧75%/277VAC) (Please refer to "TOTAL HARMONIC DISTORTION(THD)" section)						
	EFFICIENCY (Typ.) Note.7		92%	93%	93.5%			
	AC CURRENT (Typ.)	1.7A / 115VAC 0.78A / 23		95 /6	33.370			
	INRUSH CURRENT (Typ.)		μs measured at 50% Ipeak) at 23	30VAC: Per NEMA 410				
	MAX. No. of PSUs on 16A		,					
	CIRCUIT BREAKER	4 units (circuit breaker of type B) / 7 units (circuit breaker of type C) at 230VAC						
	LEAKAGE CURRENT	<0.75mA/277VAC						
		95 ~ 108%						
	OVER CURRENT		vers automatically after fault con	ndition is removed				
	SHORT CIRCUIT	.	natically after fault condition is i					
PROTECTION		28 ~ 34V	41~47V	54 ~ 62V	65~75V			
	OVER VOLTAGE	Shut down o/p voltage with aut	to-recovery or re-power on to rec	covery				
	OVER TEMPERATURE	Shut down o/p voltage, recovers automatically after temperature goes down						
	WORKING TEMP.	Tcase=-40 ~ +85°C (Please refer to "OUTPUT LOAD vs TEMPERATURE" section)						
	MAX. CASE TEMP.	Tcase=+85°C						
	WORKING HUMIDITY	20 ~ 95% RH non-condensing						
ENVIRONMENT	STORAGE TEMP., HUMIDITY	-40 ~ +80°C, 10 ~ 95% RH						
	TEMP. COEFFICIENT	±0.03%/°C (0~50°C)						
	VIBRATION	10 ~ 500Hz, 5G 12min./1cycle, period for 72min. each along X, Y, Z axes						
	SAFETY STANDARDS	UL8750(type"HL"), CSA C22.2 No.250.13-12, TUV EN61347-1, EN61347-2-13; BIS IS15885(for 36A, 48A, 48B, 60A, 60DA only),						
	SAFETT STANDARDS	EAC TP TC 004, GB19510.1,GB19510.14, IP65 or IP67 approved						
	DALI STANDARDS	Compliance to IEC62386-101, 102, 207 for DA-Type only						
SAFETY &	WITHSTAND VOLTAGE	I/P-O/P:3.75KVAC I/P-FG:2KVAC O/P-FG:0.5KVAC						
EMC	ISOLATION RESISTANCE	I/P-O/P, I/P-FG, O/P-FG:100M Ohms / 500VDC / 25°C/ 70% RH						
H	EMC EMISSION	Compliance to EN55015, EN61000-3-2 Class C (@load \geq 60%) ; EN61000-3-3, GB17743 and GB17625.1, EAC TP TC 020						
	EMC IMMUNITY	Compliance to EN61000-4-2,3,4,5,6,8,11, EN61547, light industry level (surge immunity:Line-Earth:4KV,Line-Line:2KV), EAC TP TC 020						
OTHERS	MTBF		R-332 (Bellcore); 252.3Khrs n	min. MIL-HDBK-217F (25°)	C)			
	DIMENSION	φ 151.68mm *66.5mm (D * H)						
	PACKING	1.53Kg; 8pcs/13.8Kg/1.37CUF						
NOTE	 All parameters NOT specially mentioned are measured at 230VAC input, rated current and 25°C of ambient temperature. Please refer to "DRIVING METHODS OF LED MODULE". Ripple & noise are measured at 20MHz of bandwidth by using a 12" twisted pair-wire terminated with a 0.1uf & 47uf parallel capacitor. Tolerance : includes set up tolerance, line regulation and load regulation. De-rating may be needed under low input voltages. Please refer to "STATIC CHARACTERISTIC" sections for details. Length of set up time is measured at cold first start. Turning ON/OFF the driver may lead to increase of the set up time. The DA type power supply is less efficient than the typical efficiency in specification by 1%. The driver is considered as a component that will be operated in combination with final equipment. Since EMC performance will be affected by the complete installation, the final equipment manufacturers must re-qualify EMC Directive on the complete installation again. To fulfill requirements of the latest ErP regulation for lighting fixtures, this LED driver can only be used behind a switch without permanently connected to the mains. This series meets the typical life expectancy of >50,000 hours of operation when Tcase, particularly (to) point (or TMP, per DLC), is about 70°C or less. Hease refer to the warranty statement on MEAN WELL's website at http://www.meanwell.com The ambient temperature derating of 3.5°C/1000m with fanless models and of 5°C/1000m with fan models for operating altitude higher than 2000m(6500ft). For any application note and IP water proof function installation caution, please refer our user manual before using. 							
	 Please refer to the warran The ambient temperature of For any application note an https://www.meanwell.com/ 	ty statement on MEAN WELL' lerating of 3.5°C/1000m with fa ad IP water proof function instal /Upload/PDF/LED_EN.pdf	s website at http://www.meanwnless models and of 5° C/1000m	vell.com n with fan models for operati user manual before using.	ng altitude higher than 2000m			





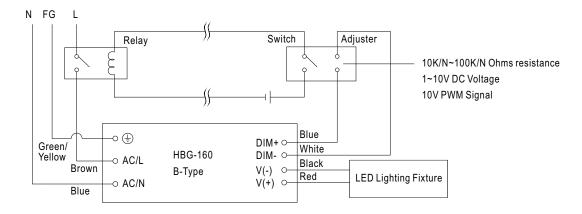






HBG-160 series

Note: In the case of turning the lighting fixture down to 0% brightness, please refer to the configuration as follow, or please contact MEAN WELL for other options.

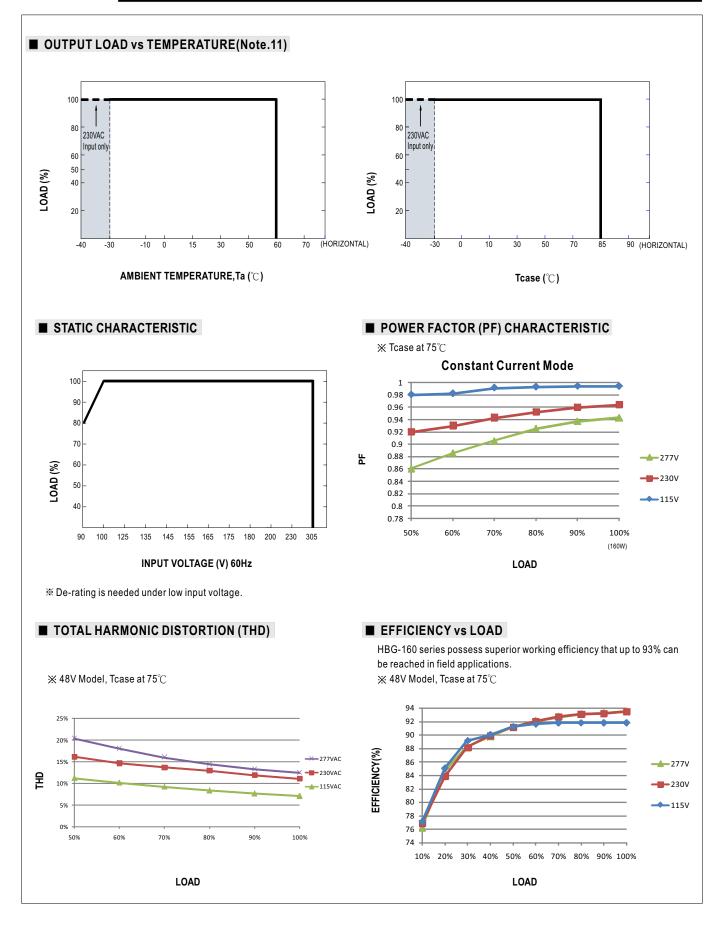


Using a switch and relay can turn ON/OFF the lighting fixture.

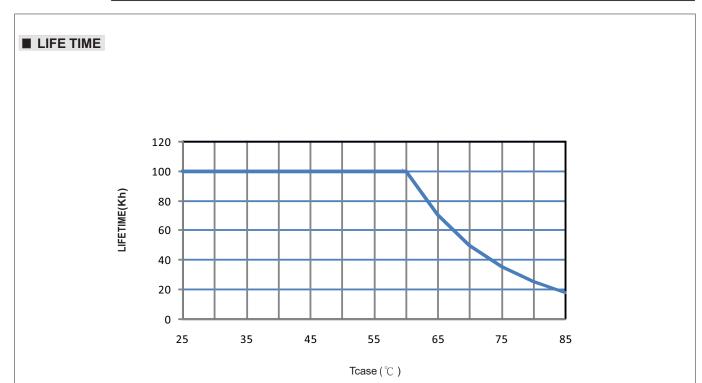
※ DALI Interface (primary side; for DA-Type)

- Apply DALI signal between DA+ and DA-.
- DALI protocol comprises 16 groups and 64 addresses.
- First step is fixed at 8% of output.

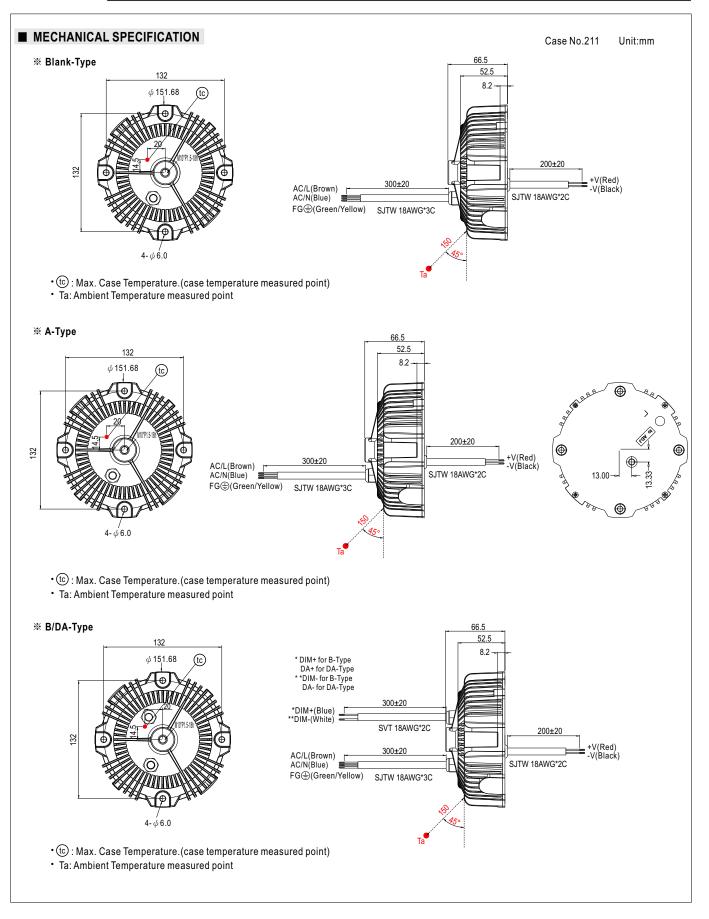






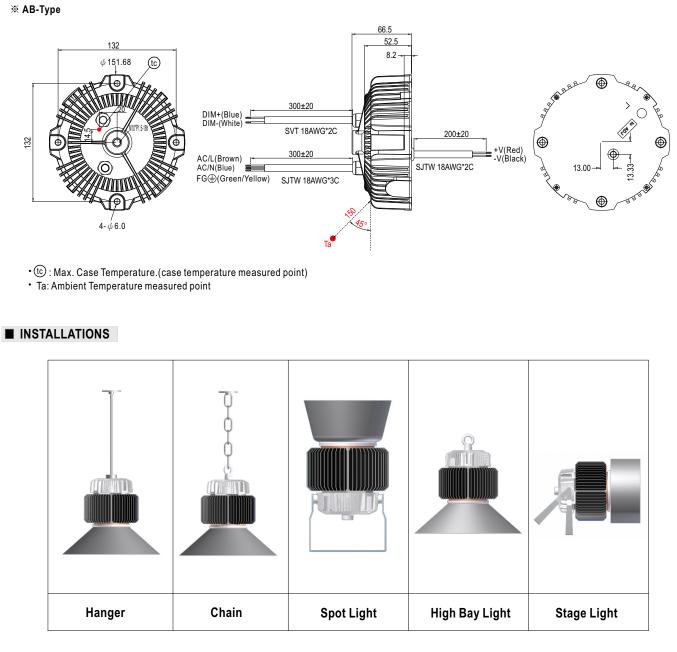








HBG-160 series



Caution

- Please inspect the appearance of the driver if the package is damaged. There should not be any cracks.
- $\cdot\,$ Please do not drop or bump the driver.
- $\cdot\,$ All screws including the suspension screw should be paired with a spring washer and locked tight.
- The entire luminaire, including the driver, should be limited to 10Kg or less.
- The luminaire should be cautiously protected from damage due to shock throughout packaging and transportation.
- Please thoroughly follow the preceding cautionary notes to prevent the luminaire from falling, leading to injuries.