













Features

- Constant Voltage + Constant Current mode output
- · Circular metal housing with class I design
- · Built-in active PFC function
- · IP67 / IP65 rating for indoor or outdoor installations
- Function options: output adjustable via potentiometer;
 3 in 1 dimming; DALI
- Typical lifetime>50000 hours
- 5 years warranty

Applications

- · LED bay lighting
- LED stage lighting
- LED spot lighting

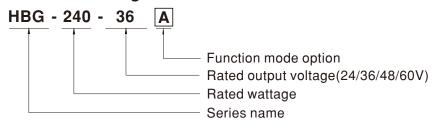
■ GTIN CODE

MW Search: https://www.meanwell.com/serviceGTIN.aspx

Description

HBG-240 series is a 240W AC/DC LED driver featuring the circular shape design. It operates from $90 \sim 305 \text{VAC}$ and offers the dual modes constant voltage and constant current output models with different rated voltage between 24Vand 60V. Thanks to the high efficiency up to 93.5%, with the fanless design, the entire series is able to operate for $-40\,^{\circ}\text{C} \sim +75\,^{\circ}\text{C}$ case temperature under free air convection. The design of metal housing and IP67/IP65 ingress protection level allows this series to fit both indoor and outdoor applications. HBG-240 is equipped with various function options, such as dimming methodologies, so as to provide the optimal design flexibility for LED lighting system.

■ Model Encoding



Type	IP Level	Function	Note
Blank	IP67	lo fixed.	In Stock
Α	IP65	Io adjustable through built-in potentiometer.	In Stock
В	IP67	3 in 1 dimming function (1~10Vdc, 10V PWM signal and resistance)	In Stock
AB	IP65	Io adjustable through built-in potentiometer with 3 in 1 dimming function	In Stock
DA	IP67	DALI control technology.	In Stock



240W Constant Voltage + Constant Current LED Driver

HBG-240 series

SPECIFICATION

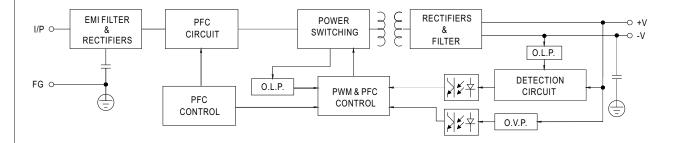
MODEL		HBG-240-24	HBG-240-36		HBG-240-48	HBG-240-60		
MODEL	DC VOLTACE	24V	36V		48V	60V		
	DC VOLTAGE					36 ~ 60V		
	CONSTANT CURRENT REGION Note.2	14.4 ~ 24V	21.6 ~ 36V		28.8 ~ 48V	36 ~ 60 V		
	CONSTANT CURRENT REGION (for DA Type only)	16.8 ~ 24V	25.2 ~ 36V		33.6 ~ 48V	42 ~ 60V		
	RATED CURRENT	10A	6.7A		5A	4.0A		
ОИТРИТ	RATED POWER Note.5	240W	240W		240W	240W		
	RIPPLE & NOISE (max.) Note.3	150mVp-p	250mVp-p		250mVp-p	350mVp-p		
	CURRENT ADJ. RANGE	Adjustable for A/AB-Type (via built-in potentiometer) $6 \sim 10A$ $4.0 \sim 6.7A$ $3 \sim 5A$ $2.4 \sim 4.0A$						
	VOLTAGE TOLERANCE Note.4	±2.0%	4.0 0.771		0 0/1	2.4 4.0/1		
	LINE REGULATION	±0.5%						
		±0.5%						
	LOAD REGULATION							
	SETUP, RISE TIME Note.6							
	HOLD UP TIME (Typ.)	15ms /115VAC, 230VAC						
	VOLTAGE RANGE Note.5	90 ~ 305VAC 127 ~ 431VDC (Please refer to "STATIC CHARACTERISTIC" section)						
	FREQUENCY RANGE	47 ~ 63Hz						
INPUT	POWER FACTOR	PF>0.98/115VAC, PF>0.95/230VAC, PF>0.93/277VAC@full load (Please refer to "POWER FACTOR (PF) CHARACTERISTIC" section)						
	TOTAL HARMONIC DISTORTION	THD< 20%(@load≧60%/115VC,230VAC; @load≧80%/277VAC) (Please refer to "TOTAL HARMONIC DISTORTION(THD)" section)						
	EFFICIENCY (Typ.) Note.7	92.5%	92.5%		93%	93.5%		
	AC CURRENT (Typ.)	2.5A / 115VAC 1.3A / 230\		77\/AC	95/0	33.376		
	, , ,				N/AC. Dor NEMA 410			
	INRUSH CURRENT (Typ.) COLD START 75A(twidth=680μs measured at 50% Ipeak) at 230VAC; Per NEMA 410 MAX. No. of PSUs on 16A							
	CIRCUIT BREAKER	2 units (circuit breaker of type	B) / 3 units (circu	it breaker of typ	e C) at 230VAC			
	LEAKAGE CURRENT	<0.75mA/277VAC						
	OVER CURRENT 95 ~ 108% Constant current limiting, recovers automatically after fault condition is removed							
	SHORT CIRCUIT	iccup mode, recovers automatically after fault condition is removed						
PROTECTION		27 ~ 34V	43 ~ 52V		52 ~ 63V	62 ~ 85V		
	OVER VOLTAGE	Shut down and latch off o/p volt		to recover				
	OVER TEMPERATURE	Shut down o/p voltage, recovers automatically after temperature goes down						
	WORKING TEMP.							
	MAX. CASE TEMP.	Tcase=-40 ~ +75°C (Please refer to "OUTPUT LOAD vs TEMPERATURE" section) Tcase=+75°C						
ENVIRONMENT	WORKING HUMIDITY	20 ~ 95% RH non-condensing						
	STORAGE TEMP., HUMIDITY	-40 ~ +80°C, 10 ~ 95% RH						
	TEMP. COEFFICIENT	±0.03%/°C (0 ~ 50°C)						
	VIBRATION	10 ~ 500Hz, 5G 12min./1cycle, period for 72min. each along X, Y, Z axes						
	SAFETY STANDARDS	UL8750,CSA C22.2 No.250.13-12, ENEC BS EN/EN61347-1, BS EN/EN61347-2-13 independent, BS EN/EN62384;GB19510 GB19510.14, BIS IS15885(for 48A,60A only), EAC TP TC 004, IP65 or IP67 approved						
SAFETY &	DALI STANDARDS	Compliance to IEC62386-101, 102, 207 for DA-Type only						
	WITHSTAND VOLTAGE	I/P-O/P:3.75KVAC I/P-FG:2KVAC O/P-FG:0.5KVAC						
EMC .	ISOLATION RESISTANCE	I/P-O/P, I/P-FG, O/P-FG:100M Ohms / 500VDC / 25°C / 70% RH						
	EMC EMISSION	Compliance to BS EN/EN55015, BS EN/EN61000-3-2 Class C (@load ≥ 75%); BS EN/EN61000-3-3, GB17743 and GB17625.1, EAC TP TC 020						
	EMC IMMUNITY	Compliance to BS EN/EN61000-4-2,3,4,5,6,8,11, BS EN/EN61547,light industry level (surge immunity:Line-Earth:4KV, Line-Line:2KV), EAC TP TC 020						
	MTBF	1792.9K hrs min. Telcordia SR-332 (Bellcore) ;172.4K hrs min. MIL-HDBK-217F (25°C)						
OTHERS	DIMENSION	ψ 191.5mm *69mm (D * H)				,		
	PACKING	2.1Kg; 8pcs/18.3Kg/2.09CUFT						
NOTE	1. All parameters NOT specially mentioned are measured at 230VAC input, rated current and 25°C of ambient temperature.							
NOTE	Please refer to "DRIVING National Residue 1. Please refer to "DRIVING National Residue 2. Please refer to "DRIVING National Residue 2. Please refer to the warrant 11. The ambient temperature of the supplementations of the supplementation in the su	AETHODS OF LED MODULE". Bed at 20MHz of bandwidth by use tolerance, line regulation and learned low input voltages. Pleas assured at cold first start. Turning is less efficient than the A type a component that will be operate, the final equipment manufacted life expectancy of >50,000 hot by statement on MEAN WELL's	sing a 12" twiste oad regulation. se refer to "STA" ig ON/OFF the opower supply bated in combinaturers must re-quours of operations website at http.	ed pair-wire terrific CHARACT triver may lead y 1%. ion with final eculify EMC Direct when Tcase, p.//www.meanwe of 5°C/1000m	ERISTIC" sections for to increase of the set quipment. Since EMC tive on the complete i particularly (to) point (o lil.com with fan models for open and the complete of the complete in the co	47uf parallel capacitor. details. up time. performance will be affected nstallation again. or TMP, per DLC), is about 70°C or les erating altitude higher than 2000m(6500		

X Product Liability Disclaimer : For detailed information, please refer to https://www.meanwell.com/serviceDisclaimer.aspx



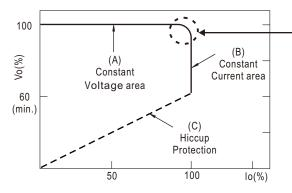
■ BLOCK DIAGRAM

fosc: 100KHz



■ DRIVING METHODS OF LED MODULE

X This series is able to work in either Constant Current mode (a direct drive way) or Constant Voltage mode (usually through additional DC/DC driver) to drive the LEDs.

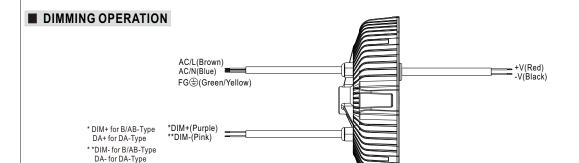


Typical output current normalized by rated current (%)

In the constant current region, the highest voltage at the output of the driver depends on the configuration of the end systems.

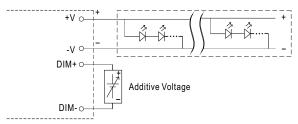
Should there be any compatibility issues, please contact MEAN WELL.





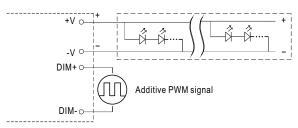
※ 3 in 1 dimming function (for B/AB-Type)

- Output constant current level can be adjusted by applying one of the three methodologies between DIM+ and DIM-:
 1 ~ 10VDC, or 10V PWM signal or resistance.
- Direct connecting to LEDs is suggested. It is not suitable to be used with additional drivers.
- Dimming source current from power supply: $100\mu A$ (typ.)
- O Applying additive 1 ~ 10VDC



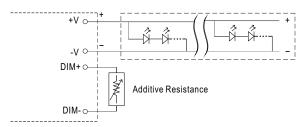
"DO NOT connect "DIM- to -V"

O Applying additive 10V PWM signal (frequency range 100Hz ~ 3KHz):

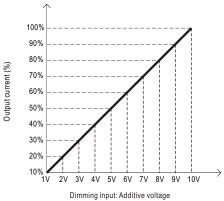


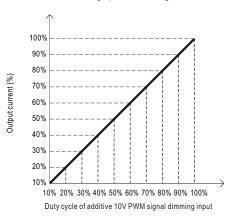
"DO NOT connect "DIM- to -V"

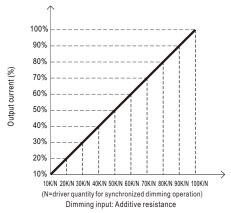
Applying additive resistance:



"DO NOT connect "DIM- to -V"

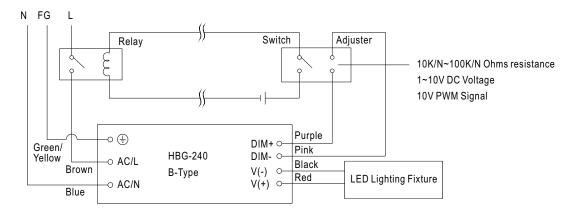








Note: In the case of turning the lighting fixture down to 0% brightness, please refer to the configuration as follow, or please contact MEAN WELL for other options.

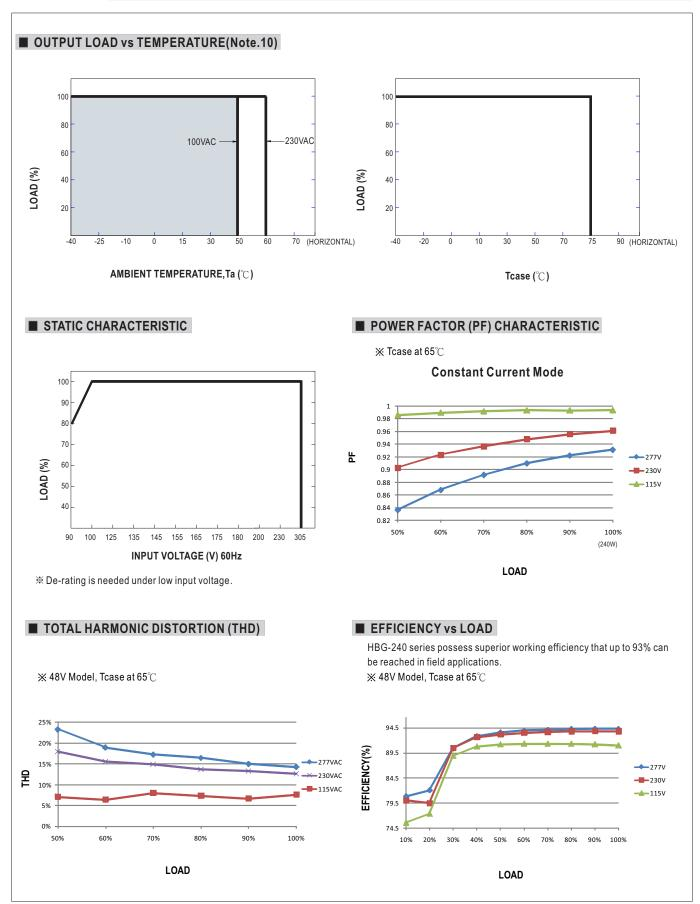


Using a switch and relay can turn ON/OFF the lighting fixture.

X DALI Interface (primary side; for DA-Type)

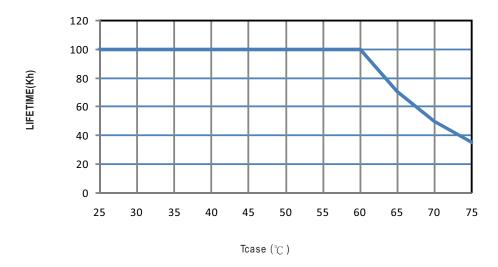
- · Apply DALI signal between DA+ and DA-.
- DALI protocol comprises 16 groups and 64 addresses.
- First step is fixed at 8% of output.



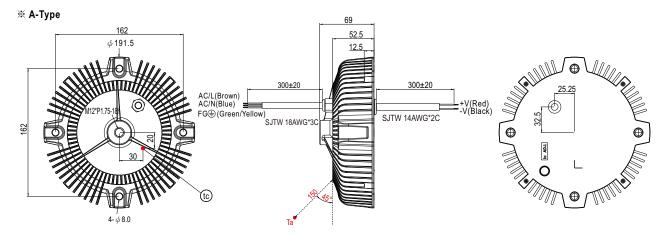




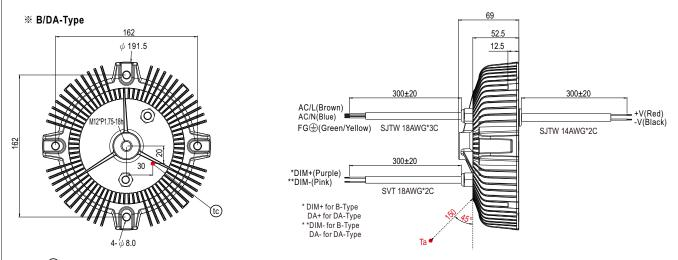
■ LIFE TIME



- (c): Max. Case Temperature. (case temperature measured point)
- Ta: Ambient Temperature measured point



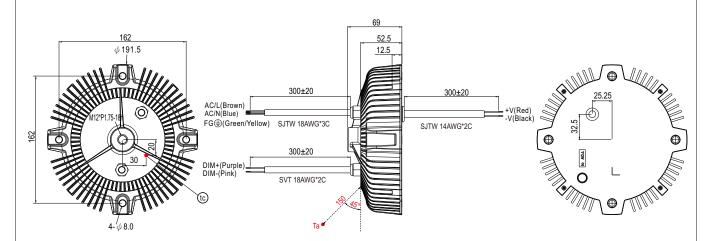
- ullet (case temperature measured point)
- Ta: Ambient Temperature measured point



- tc : Max. Case Temperature.(case temperature measured point)
- Ta: Ambient Temperature measured point

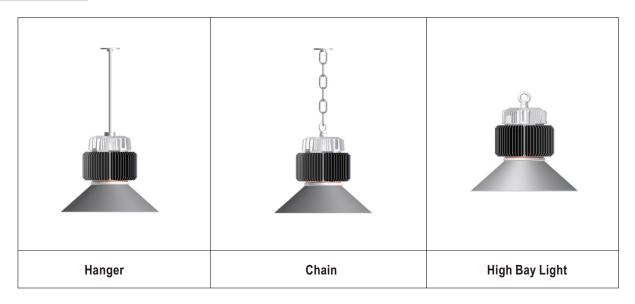


※ AB-Type



- (tc): Max. Case Temperature.(case temperature measured point)
- Ta: Ambient Temperature measured point

■ INSTALLATIONS



Caution

- Please inspect the appearance of the driver if the package is damaged. There should not be any cracks.
- · Please do not drop or bump the driver.
- · All screws including the suspension screw should be paired with a spring washer and locked tight.
- The entire luminaire, including the driver, should be limited to 15Kg or less.
- The luminaire should be cautiously protected from damage due to shock throughout packaging and transportation.
- · Please thoroughly follow the preceding cautionary notes to prevent the luminaire from falling, leading to injuries.