































Features

- · Constant Voltage + Constant Current mode output
- Metal housing with class | design
- · Built-in active PFC function
- IP67 / IP65 rating for indoor or outdoor installations
- · Function options: output adjustable via potentiometer; 3 in 1 dimming; Timer dimming
- Typical lifetime > 62000 hours
- 7 years warranty

Applications

- LED street lighting
- LED high-bay lighting
- · Parking space lighting
- · LED fishing lamp
- · LED greenhouse lighting
- Type "HL" for use in Class I, Division 2 hazardous (Classified) location.

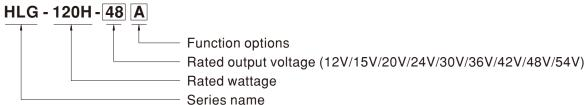
GTIN CODE

MW Search: https://www.meanwell.com/serviceGTIN.aspx

Description

HLG-120H series is a 120W AC/DC LED driver featuring the dual mode constant voltage and constant current output. HLG-120H operates from 90 ~ 305VAC and offers models with different rated voltage ranging between 12V and 54V. Thanks to the high efficiency up to 93.5%, with the fanless design, the entire series is able to operate for -40°C ~ +80°C case temperature under free air convection. The design of metal housing and IP67/IP65 ingress protection level allows this series to fit both indoor and outdoor applications. HLG-120H is equipped with various function options, such as dimming methodologies, so as to provide the optimal design flexibility for LED lighting system.

Model Encoding



Type	IP Level	Function	Note
Blank	IP67	Io and Vo fixed	In Stock
Α	IP65	Io and Vo adjustable through built-in potentiometer	In Stock
В	IP67	3 in 1 dimming function (1~10VDC, 10V PWM signal and resistance)	In Stock
AB	IP65	Io and Vo adjustable through built-in potentiometer & 3 in 1 dimming function (1~10Vdc, 10V PWM signal and resistance)	In Stock
D	IP67	Timer dimming function, contact MEAN WELL for details(safety pending).	By request



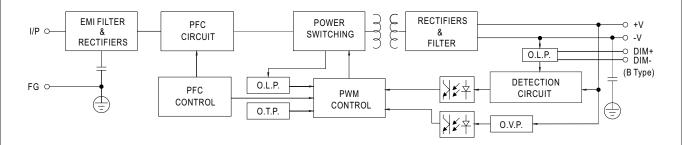
SPECIFICATION

MODEL		HLG-120H-12	HLG-120H-15	HLG-120H-20	HLG-120H-24	HLG-120H-30	HLG-120H-36	HLG-120H-42	HLG-120H-48	HLG-120H-54
	DC VOLTAGE	12V	15V	20V	24V	30V	36V	42V	48V	54V
ОИТРИТ	CONSTANT CURRENT REGION Note.4	6~12V	7.5 ~ 15V	10 ~ 20V	12 ~ 24V	15 ~ 30V	18 ~ 36V	21 ~ 42V	24 ~ 48V	27 ~ 54V
	RATED CURRENT	10A	8A	6A	5A	4A	3.4A	2.9A	2.5A	2.3A
	RATED POWER	120W	120W	120W	120W	120W	122.4W	121.8W	120W	124.2W
	RIPPLE & NOISE (max.) Note.2	150mVp-p	150mVp-p	150mVp-p	150mVp-p	200mVp-p	200mVp-p	200mVp-p	200mVp-p	200mVp-p
		Adjustable for A/AB-Type only (via built-in potentiometer)								
	VOLTAGE ADJ. RANGE	10.8 ~ 13.5V		17 ~ 22V	22 ~ 27V	27 ~ 33V	33 ~ 40V	38 ~ 46V	43 ~ 53V	49 ~ 58V
		Adjustable for A/AB-Type only (via built-in potentiometer)								
	CURRENT ADJ. RANGE	5 ~ 10A	4 ~ 8A	3 ~ 6A	2.5 ~ 5A	2~4A	1.7 ~ 3.4A	1.4 ~ 2.9A	1.2 ~ 2.5A	1.1 ~ 2.3A
	VOLTAGE TOLERANCE Note.3	±2.5%	±2.0%	±1.0%	±1.0%	±1.0%	±1.0%	±1.0%	±1.0%	±1.0%
	LINE REGULATION	±0.5%	±0.5%	±0.5%	±0.5%	±0.5%	±0.5%	±0.5%	±0.5%	±0.5%
	LOAD REGULATION	±2.0%	±1.5%	±0.5%	±0.5%	±0.5%	±0.5%	±0.5%	±0.5%	±0.5%
		1200ms,50ms		00ms,50ms/2			_ 5.570	_ 5.570	_ 0.070	_ 0.070
	HOLD UP TIME (Typ.)			001113,001113/2	30 1/10					
	TIOLD OF TIME (Typ.)	12ms / 115VAC, 230VAC								
	VOLTAGE RANGE Note.5	90 ~ 305VAC 127 ~ 431VDC (Please refer to "STATIC CHARACTERISTIC" section)								
	EDECLIENCY DANCE	47 ~ 63Hz								
	FREQUENCY RANGE		\/\C DE>0.0	NE/220\/AC DE	>0.00/077\/A	C @ full land				
	POWER FACTOR (Typ.)	PF≧0.98/115VAC, PF≧0.95/230VAC, PF≧0.93/277VAC @ full load (Please refer to "POWER FACTOR (PF) CHARACTERISTIC" section)								
-		,		,		,	0)			
	TOTAL HARMONIC DISTORTION	١, , ,	_			≧75% / 277VA	.()			
NPUT		`		ARMONIC DIS						
INFUI	EFFICIENCY (Typ.)	92%	92%	93%	93%	93%	93%	93%	93.5%	93.5%
	AC CURRENT (Typ.)	1.4A / 115VAC			55A / 277VAC					
	INRUSH CURRENT (Typ.)	COLD START	60A(twidth=375	us measured a	t 50% Ipeak) at 2	230VAC; Per NI	EMA 410			
	MAX. No. of PSUs on 16A CIRCUIT BREAKER	5 units (circuit breaker of type B) / 9 units (circuit breaker of type C) at 230VAC								
	LEAKAGE CURRENT	<0.75mA/27	7VAC							
	OVED CURRENT	95 ~ 108%								
	OVER CURRENT	Constant current limiting, recovers automatically after fault condition is removed								
	SHORT CIRCUIT	Constant current limiting, recovers automatically after fault condition is removed								
ROTECTION		14 ~ 17V	18 ~ 21V	23 ~ 27V	28 ~ 34V	34 ~ 38V	41 ~ 46V	47 ~ 53V	54 ~ 63V	59 ~ 65V
	OVER VOLTAGE	Shut down o/p	voltage with a	auto-recovery	or re-power on	to recovery				
	OVER TEMPERATURE	Shut down o/p voltage, recovers automatically after temperature goes down								
	WORKING TEMP.	Tcase= -40 ~	+80°C (Pleas	e refer to "OU"	TPUT LOAD v	s TEMPERATU	JRE" section)			
	MAX. CASE TEMP.	Tcase= +80°C					,			
	WORKING HUMIDITY		non-condensir	na						
NVIRONMENT	STORAGE TEMP., HUMIDITY	-40 ~ +80°C,								
	TEMP. COEFFICIENT	±0.03%/°C (0								
}	VIBRATION	,		ola pariod for	70min cook al	ong Y V 7 aya	c			
	TIDITATION	10 ~ 500Hz, 5G 12min./1cycle, period for 72min. each along X, Y, Z axes UL8750(type"HL"), CSA C22.2 No. 250.0-08, BS EN/EN 61347-1, BS EN/EN 61347-2-13, AS/NZS 61347-1(except for AB-type),								
SAFETY & EMC	SAFETY STANDARDS Note.8	AS/NZS 6134	UL8/5U(type"HL"), CSA C22.2 No. 250.0-08, BS EN/ AS/NZS 61347-2-13(except for AB-type) independer D-type),BIS IS15885(for 12B,24B,36A,54A only), E/				510.14,IP65 or	IP67, J61347-	1, J61347-2-13	(except for
	WITHSTAND VOLTAGE	I/P-O/P:3.75I	KVAC I/P-F	G:2KVAC O	/P-FG:1.5KVA	(C				
	ISOLATION RESISTANCE									
	EMC EMISSION Note.8	I/P-O/P, I/P-FG, O/P-FG:100M Ohms / 500VDC / 25°C / 70% RH Compliance to BS EN/EN55015, BS EN/EN55032 Class B, BS EN/EN61000-3-2 Class C (@ load ≥ 50%); BS EN/EN61000-3-3, GB17743 and GB17625.1, EAC TP TC 020, KSC 9815(except for D-type)								
	EMC IMMUNITY	Compliance to BS EN/EN61000-4-2,3,4,5,6,8,11, BS EN/EN61547, BS EN/EN55024, light industry level (surge im Line-Earth 4KV, Line-Line 2KV),EAC TP TC 020, KSC 9547(except for D-type)					vel (surge immu	unity		
OTHERS	MTBF	2185.8K hrs m	in. Telcordia S	SR-332 (Bellco	e); 167.1Khrs	min. MIL-H	DBK-217F (25	℃)		
	DIMENSION	220*68*38.8m		(,,		,	,		
	PACKING	1.12Kg; 12pcs	. ,	UFT						
		U	re measured a			= 200				

- 2. Ripple & noise are measured at 20MHz of bandwidth by using a 12" twisted pair-wire terminated with a 0.1uf & 47uf parallel capacitor.
- 3. Tolerance: includes set up tolerance, line regulation and load regulation.
- 4. Please refer to "DRIVING METHODS OF LED MODULE".
- 5. De-rating may be needed under low input voltages. Please refer to "STATIC CHARACTERISTIC" sections for details.
- 6. Length of set up time is measured at first cold start. Turning ON/OFF the driver may lead to increase of the set up time.
- 7. The driver is considered as a component that will be operated in combination with final equipment. Since EMC performance will be affected by the complete installation, the final equipment manufacturers must re-qualify EMC Directive on the complete installation again.
- 8. To fulfill requirements of the latest ErP regulation for lighting fixtures, this LED driver can only be used behind a switch without permanently connected to the mains.
- 9. This series meets the typical life expectancy of >62,000 hours of operation when Tcase, particularly (to point (or TMP, per DLC), is about 75°C or less.
- 10. Please refer to the warranty statement on MEAN WELL's website at http://www.meanwell.com
- 11. The ambient temperature derating of 3.5°C/1000m with fanless models and of 5°C/1000m with fan models for operating altitude higher than 2000m(6500ft).
- 12. For any application note and IP water proof function installation caution, please refer our user manual before using. https://www.meanwell.com/Upload/PDF/LED_EN.pdf
- X Product Liability Disclaimer: For detailed information, please refer to https://www.meanwell.com/serviceDisclaimer.aspx

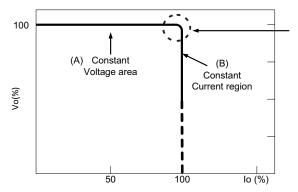
■ BLOCK DIAGRAM

Fosc: 100KHz



■ DRIVING METHODS OF LED MODULE

** This series is able to work in either Constant Current mode (a direct drive way) or Constant Voltage mode (usually through additional DC/DC driver) to drive the LEDs.



Typical output current normalized by rated current (%)

In the constant current region, the highest voltage at the output of the driver depends on the configuration of the end systems.

Should there be any compatibility issues, please contact MEAN WELL.

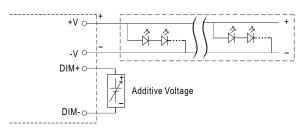


■ DIMMING OPERATION



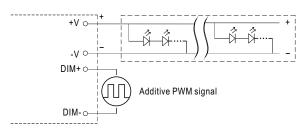
※ 3 in 1 dimming function (for B/AB-Type)

- $\cdot \ \, \text{Output constant current level can be adjusted by applying one of the three methodologies between DIM+ and DIM-:}$
 - 1 ~ 10VDC, or 10V PWM signal or resistance.
- Direct connecting to LEDs is suggested. It is not suitable to be used with additional drivers.
- Dimming source current from power supply: $100\mu A$ (typ.)
- O Applying additive 1 ~ 10VDC



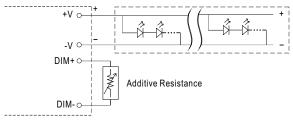
"DO NOT connect "DIM- to -V"

O Applying additive 10V PWM signal (frequency range 100Hz ~ 3KHz):

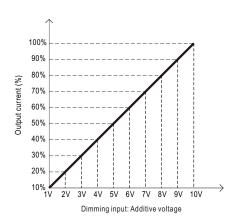


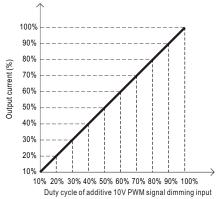
"DO NOT connect "DIM- to -V"

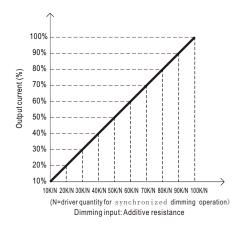
Applying additive resistance:



"DO NOT connect "DIM- to -V"

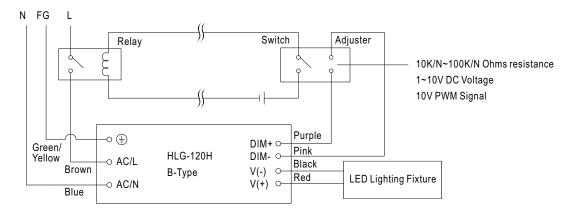








Note: In the case of turning the lighting fixture down to 0% brightness, please refer to the configuration as follow, or please contact MEAN WELL for other options.



Using a switch and relay can turn ON/OFF the lighting fixture.



50%

60%

70%

80%

LOAD

■ OUTPUT LOAD vs TEMPERATURE(Note.10) 100 100 80 80 60 60 LOAD (%) LOAD (%) 40 40 20 20 (HORIZONTAL) 80 (HORIZONTAL) -40 -25 Tcase (°C) AMBIENT TEMPERATURE, Ta (°C) ■ STATIC CHARACTERISTICS ■ POWER FACTOR(PF) CHARACTERISTIC ★ Tcase at 70°C **Constant Current Mode** 100 1.00 0.98 0.96 0 94 0.92 **-**277Vac 0.90 LOAD (%) 0.88 **−**230Vac 0.86 50 **├**115Vac 0.84 0.82 0.80 0.78 100 125 145 155 165 175 180 200 230 305 50% 60% 70% 80% 90% 100% INPUT VOLTAGE (V) 60Hz (120W) LOAD * De-rating is needed under low input voltage. ■ TOTAL HARMONIC DISTORTION (THD) **■** EFFICIENCY vs LOAD HLG-120H series possess superior working efficiency that up to 93.5% ¾ 48V Model, Tcase at 70°C can be reached in field applications. % 48V Model, Tcase at 70 $^{\circ}$ C 25 96 20 92 **EFFICIENCY (%)** 88 15 84 THD(%) 10 **►**230Vac 80

76 72

10% 20% 30% 40% 50% 60% 70% 80% 90% 100%

LOAD

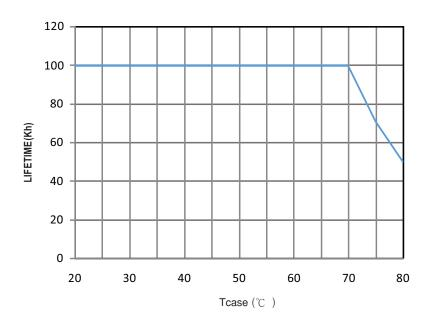
100%

90%

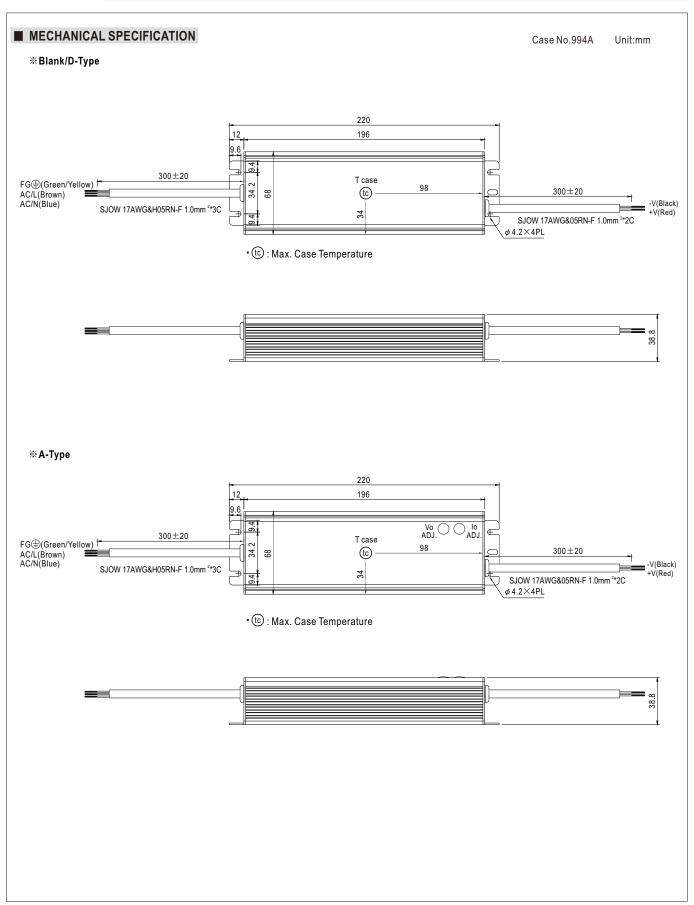
├115Vac



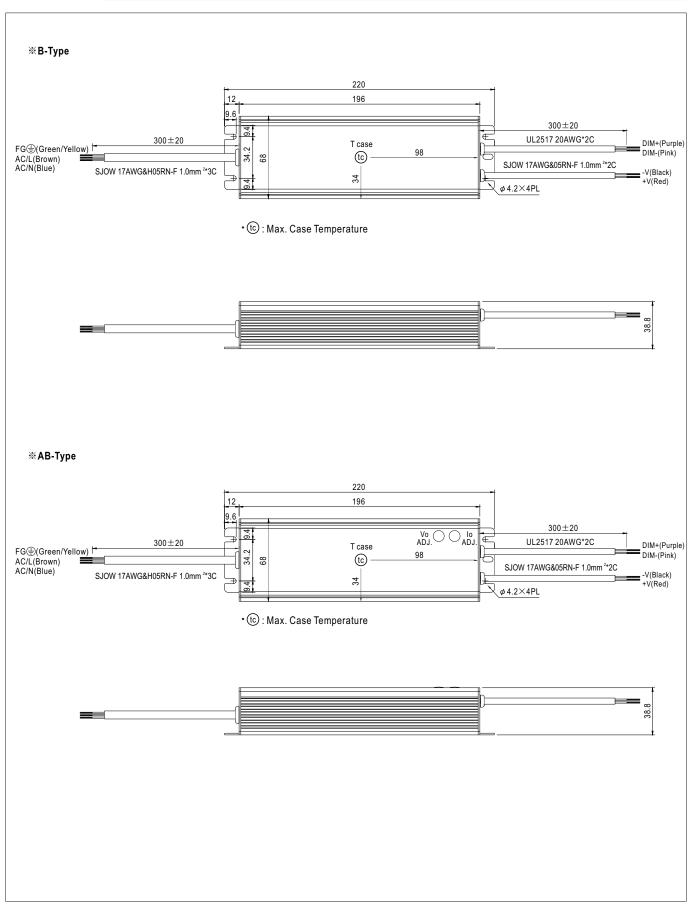
■ LIFE TIME









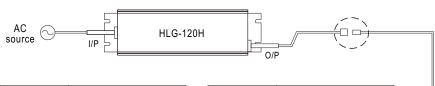




■ WATERPROOF CONNECTION

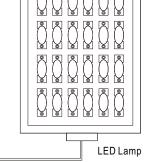
Waterproof connector

Waterproof connector can be assembled on the output cable of HLG-120H to operate in dry/wet/damp or outdoor environment.

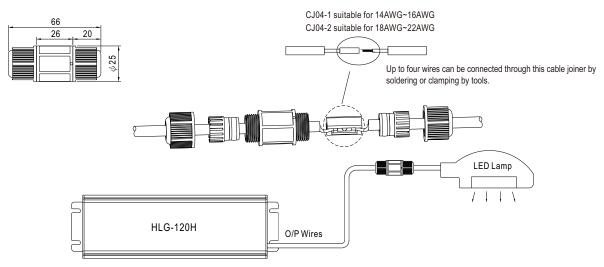


Size	Pin Configuration (Female)			
M12	000	000		
IVITZ	4-PIN	5-PIN		
	5A/PIN	5A/PIN		
Order No.	M12-04	M12-05		
Suitable Current	10A max.	10A max.		

Size	Pin Configuration (Female)		
M15	$\bigcirc \circ$		
IVITO	2-PIN		
	12A/PIN		
Order No.	M15-02		
Suitable Current	12A max.		

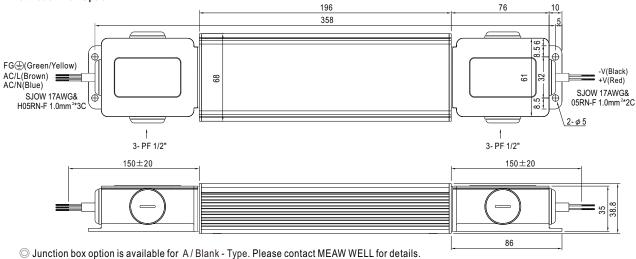


% Cable Joiner



© CJ04 cable joiner can be purchased independently for user's own assembly. MEAN WELL order No.: CJ04-1, CJ04-2.

*** Junction Box Option**



■ INSTALLATION MANUAL

Please refer to : http://www.meanwell.com/manual.html