

Наличие и актуальные цены на

# P66A-5P2J

https://www.mean-well.ru/store/P66A-5P2J/





#### Features:

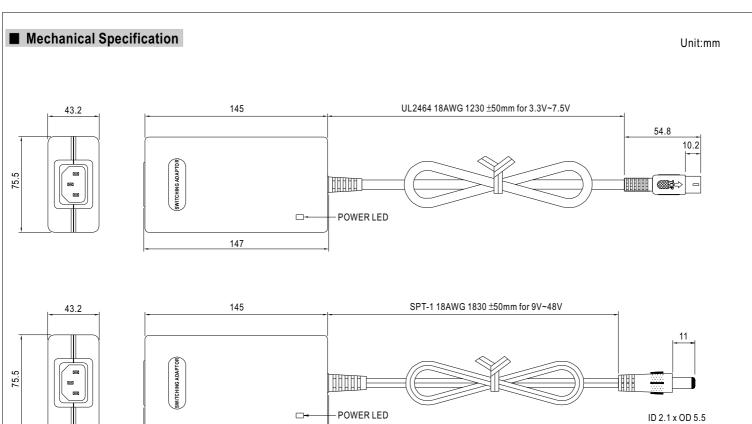
- 3 pole AC inlet IEC320-C14
- Class I power (with earth pin)
- Full output 3~48V safety approval
- Protections: Short circuit / Overload / Over voltage
- · Fully enclosed plastic case
- Fix switching frequency and regulation
- Topology: Top switch circuit
- Pass LPS for 16~48V
- LED indicator for power on
- Approvals: UL / CUL / CB
- 2 years warranty



SPECIFIC	ATION					<b>-</b> , ou.	3 Warranty				։(մՐ)	us <b>CE</b>
ORDER NO.			P66A-0R1B	P66A-1R1B	P66A-1-1R1B	P66A-2P2J	P66A-3P2J	P66A-4P2J	P66A-5P2J	P66A-6P2J	P66A-7P2J	P66A-8P2
	SAFETY MODEL NO.		PSU66A-0	PSU66A-1	PSU66A-1-1	PSU66A-2	PSU66A-3	PSU66A-4	PSU66A-5	PSU66A-6	PSU66A-7	PSU66A-
OUTPUT	DC VOLT	AGE Note.2	3.3V	5V	7.5V	9V	12V	15V	18V	24V	30V	48V
	RATED C	CURRENT	7.27A	8.50A	6.40A	5.55A	5.50A	4.40A	3.66A	2.75A	2.2A	1.37A
	CURRENT RANGE		0 ~ 7.27A	0 ~ 8.50A	0 ~ 6.40A	0 ~5.55A	0 ~ 5.50A	0 ~ 4.40A	0 ~ 3.66A	0 ~ 2.75A	0 ~ 2.2A	0 ~ 1.37A
	RATED POWER		24W	42.5W	48W	50W	66W	66W	66W	66W	66W	66W
	RIPPLE 8	& NOISE (max.) Note.3	50mVp-p	50mVp-p	80mVp-p	80mVp-p	80mVp-p	100mVp-p	100mVp-p	150mVp-p	150mVp-p	150mVp- <sub>1</sub>
	VOLTAGE ADJ. RANGE VOLTAGE TOLERANCE Note.4		3 ~ 5V	5~6V	6~8V	8 ~ 11V	11 ~ 13V	13 ~ 16V	16 ~ 21V	21 ~ 27V	27 ~ 33V	33 ~ 48V
			Fixed output by internal VR									
				±6.0%	±5.0%	±5.0%	±5.0%	±3.0%	±3.0%	±2.0%	±2.0%	±2.0%
			±1.0%	±1.0%	±1.0%	±1.0%	±1.0%	±1.0%	±1.0%	±1.0%	±1.0%	±1.0%
			±5.0%	±5.0%	±4.0%	±4.0%	±4.0%	±2.0%	±2.0%	±1.0%	±1.0%	±1.0%
		RISE, HOLD UP TIME			l	_ 1.0 70	=1.070			=1.070	1 - 1 . 0 7 0	1 - 1 . 0 / 0
	VOLTAGE RANGE		90 ~ 264VAC 135 ~ 370VDC									
	FREQUENCY RANGE		47 ~ 63Hz									
INPUT			65%	70%	75%	75%	78%	80%	82%	82%	82%	83%
	EFFICIENCY (Typ.)				13/0	13/0	10/0	00 /0	02 /0	02 /0	02 /0	03 /0
	AC CURRENT		1.5A / 100VAC									
	INRUSH CURRENT (max.)		40A / 230VAC									
PROTECTION	OVERLOAD (max.)		0.75mA / 240VAC									
			110 ~ 160% rated output power									
	OVER VOLTAGE  OVER TEMPERATURE		Protection type: Hiccup mode, recovers automatically after fault condition is removed									
			110 ~ 140% rated output voltage									
			Protection type: Shut down o/p voltage, re-power on to recover									
			IC1Tj135℃									
			Protection type: Shut down o/p voltage, recovers automatically after temperature goes down									
	WORKING TEMP.		0 ~ +50°C (Refer to output load derating curve)									
	WORKING HUMIDITY		20% ~ 90% RH non-condensing									
	STORAGE TEMP., HUMIDITY		-20 ~ +85°C, 10 ~ 95% RH									
	TEMP. COEFFICIENT		±0.03% / °C (0 ~ 50°C)									
	VIBRATION		10 ~ 500Hz, 2G 10min./1cycle, period for 60min. each along X, Y, Z axes									
SAFETY & EMC (Note. 7)	SAFETY STANDARDS		UL1950, CSA22.2 approved									
	WITHSTAND VOLTAGE		I/P-O/P:3KVAC, I/P-FG:1.5KVAC									
	ISOLATION RESISTANCE		I/P-O/P, IP/FG:100M Ohms / 500VDC / 25°C/ 70% RH									
	EMI CONDUCTION & RADIATION		Compliance to EN55022(CISPR22) class B									
	HARMONIC CURRENT		Compliance to EN61000-3-2,-3									
	EMS IMMUNITY		Compliance to EN61000-4-2,3,4,5,6,11, ENV50204, light industry level, criteria A									
	MTBF		300khrs min. MIL-HDBK-217F(25 $^{\circ}$ C)									
OTHERS	DIMENSION		147*75.5*43.2mm (L*W*H)									
	PACKING		0.55kg; 36pcs / 21kg / CARTON									
CONNECTOR	PLUG	STANDARD TYPE	3~8V R1B: DIN 5 Pin for stock; Other type available by customer requested									
	FLUG	CIANDAND TIFE	8~48V P2J: $2.1\phi$ * $5.5\phi$ * 11mm, center positive for stock; Other type available by customer requested									
	CARLE	CTANDADD TVD	3~8V AWM2464 18Awg*4c with shiell 4ft for stock see page 2; Other type available by customer requested									
	CABLE STANDARD TYPE		8~48V18Awg*2c SPT-1 6ft for stock see page 2; Other type available by customer requested									
NOTE	2.DC vo 3.Ripple 4.Tolere	oltage: The output volt e & noise are measure ence: includes set up	age set at point measure by plug terminal & 50% load.  ad at 230VAC input, rated load, 25°C 70% RH ambient.  age set at point measure by plug terminal & 50% load.  ad at 20MHz by using a 12" twisted pair terminated with a 0.1uf & 47uf capacitor.  tolerance, line regulation, load regulation.  I from low line to high line at rated load.									


- 5.Line regulation is measured from low line to high line at rated load
- 6.Load regulation is measured from 0% to 100% rated load.
- 7.The power supply is considered a component which will be installed into a final equipment. The final equipment must be re-confirmed that it still meets EMC directives.

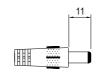




## ■ Plug Assignment

Standard plug: 8~48V P2J (option)





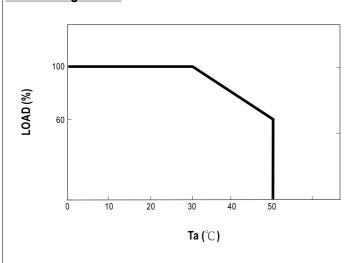
ID 2.1 x OD 5.5

147

Standard plug: 3~8V R1B (option)

	PIN NO	OUTPUT
	1	СОМ
0 <sub>5</sub> 2 4 0 45°	2	COM
03 10)	3	+Vout
	4	COM
	5	+Vout

## ■ Derating Curve



#### ■ Static Characteristics

